
Deloitte.



Private debt activity bounces back in Q4 at the prospect of softer interest rates

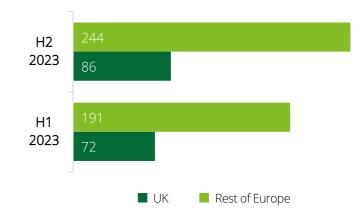
MAKING AN IMPACT THAT MATTERS Stree 1845

Deloitte Private Debt Deal Tracker Spring 2024

Total Deals Reported in H2 2023



H2 2023 vs. H1 2023 Comparison



Total Deals Reported Since Deal Tracker Inception





Robert Connold Partner – UK +44 (0) 20 7007 0479 rconnold@deloitte.co.uk



Andrea Azzolini Director – Italy +39 283 325 700 aazzolini@deloitte.it



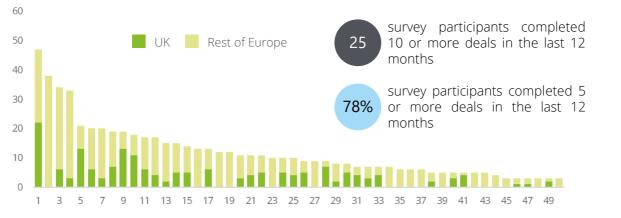
Andrew Cruickshank Head of Private Debt Deal Tracker +44 (0) 20 7007 0522 acruickshank@deloitte.co.uk

The Private Debt Deal Tracker now covers 78 lenders and a reported 4,879 deals

Private Debt Deal Tracker

Currently covers 78 leading private debt lenders. Only UK and European deals are included in the survey. Data in the Private Debt Deal Tracker is often retrospectively updated for new participants





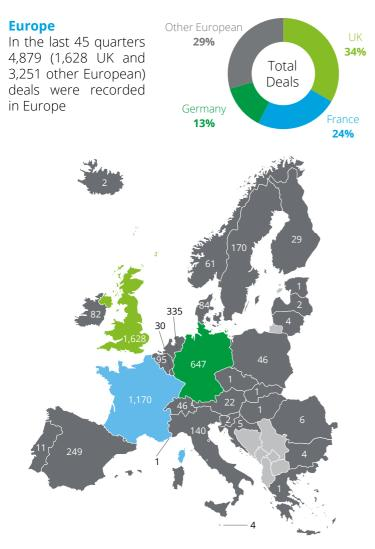
Source: Deloitte Analysis

Note: the number of contributors in the Deal Tracker varies quarter-by-quarter, implying that movements in Deal Volumes occur as a result of both minor variations in the number of Lenders contributing deal data, as well as underlying market conditions.

Deals

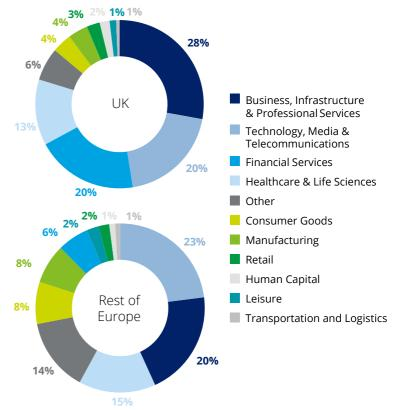
3.251

Private debt lenders continue to increasingly seek to diversify geographies



Industries (LTM)

Within the UK, the *Business, Infrastructure & Professional Services* and *TMT* industries have predominantly been the dominant adopters of private debt solutions.

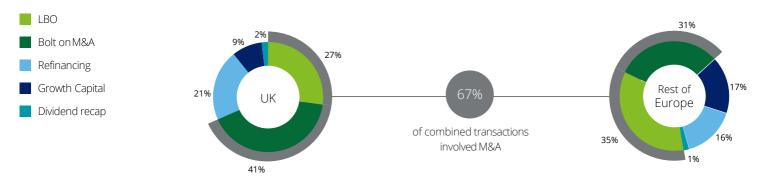


Across the rest of Europe, private debt has typically been concentrated across four industries: *TMT*, *Business, Infrastructure & Professional Services, Healthcare & Life Sciences* and *Financial Services*.

M&A remains the key driver for private debt deals following a notable increase in bolt-ons

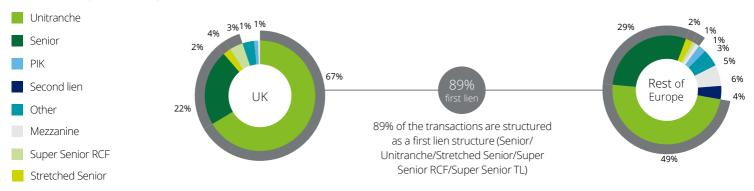
Deal Purpose (LTM)

The majority of deals remain M&A focused, with 67% of activity revolving around an acquisition. Of the 593 deals in the last 12 months, only 95 did not involve a private equity sponsored asset.



Structures (LTM)

Unitranche is the dominant structure, representing 67% of UK transactions and 49% of European transactions. Subordinate structures represent only 11% of total transactions.



*For the purpose of the deal tracker, we classify senior only deals with pricing L + 650bps or above as unitranche. Pricing below this hurdle is classified as senior debt.

Will market rebound in 2024?

Capital will remain available to borrowers in 2024, lower pressure on pricing

